

EUROPEAN COMMISSION

With the cooperation of the European Commission

ERASMUS+ MOBILITY BAROMETER

European Association



Erasmus Coordinators

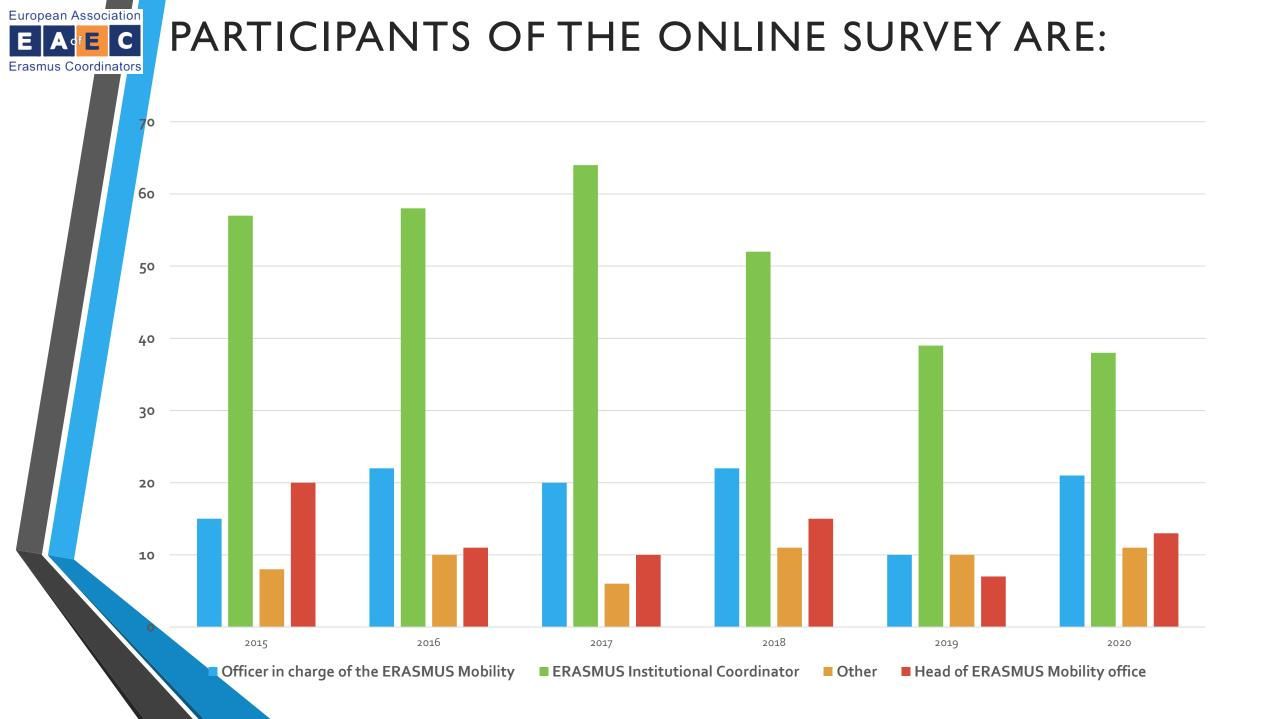
2014-2020 Comparative Survey Results

Presented by Dr. Gregory Makrides,

EAEC President



SURVEY DEMOGRAPHICS





Erasmus Coordinators



NUMBER OF STUDENTS REGISTERED

2015

Number of students registered in 2014-2015 Academic Year: [First Cycle] Number of students registered in 2014-2015 Academic Year: [Second Cycle] Number of students registered in 2014-2015 Academic Year: [Third Cycle]

2016

Number of students registered in 2015-2016 Academic Year: [First Cycle] Number of students registered in 2015-2016 Academic Year: [Second Cycle] Number of students registered in 2015-2016 Academic Year: [Third Cycle]

2017

Number of students registered in 2016-2017 Academic Year: [First Cycle] Number of students registered in 2016-2017 Academic Year: [Second Cycle] Number of students registered in 2016-2017 Academic Year: [Third Cycle]

2018

Number of students registered in 2017-2018 Academic Year: [First Cycle] Number of students registered in 2017-2018 Academic Year: [Second Cycle] Number of students registered in 2017-2018 Academic Year: [Third Cycle]

2019

Number of students registered in 2018-2019 Academic Year: [First Cycle] Number of students registered in 2018-2019 Academic Year: [Second Cycle] Number of students registered in 2018-2019 Academic Year: [Third Cycle]

2020

Number of students registered in 2019-2020 Academic Year: [First Cycle] Number of students registered in 2019-2020 Academic Year: [Second Cycle] Number of students registered in 2019-2020 Academic Year: [Third Cycle]

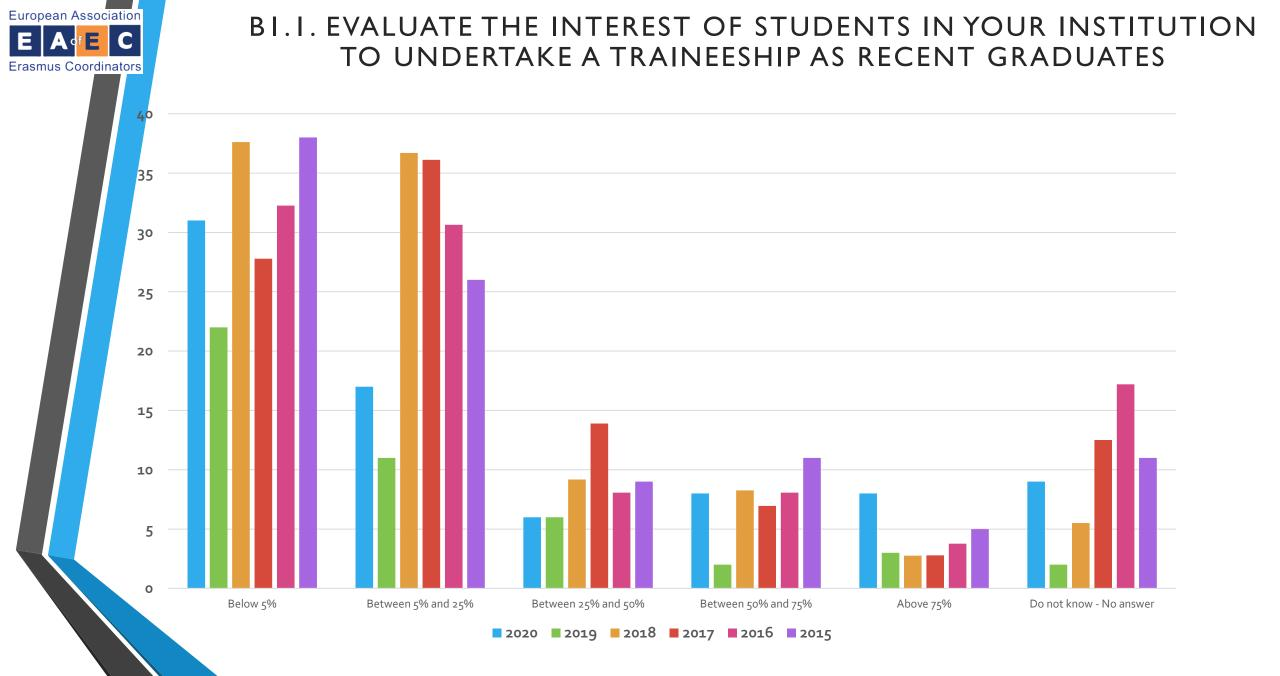
Minimum	Maximum	Mean	Std. Deviation
101	102404	9721.6	12456
102	21549	2959	3909.4
101	13953	700	1461.2
Minimum	Maximum	Mean	Std. Deviation
0	57955	7515	10698.6
0	41754	2745.8	6044.7
0	10000	588.9	1467.3
Minimum	Maximum	Mean	Std. Deviation
0	50140	9204.3	12006.3
0	40000	3294.1	5902.9
0	4700	596.7	941.8
Minimum	Maximum	Mean	Std. Deviation
0	68414	6219.3	10011.4
0	19068	2311	3962.4
0	9000	616.5	1386.5
Minimum	Maximum	Mean	Std. Deviation
0	35500	6111.3	8493
0	12000	2263.5	3426
0	6000	527.9	1028
Minimum	Maximum	Mean	Std. Deviation
0	79576	8596	11621
0	24027	3331	4720
0	5950	714	1230

AEC NUMBER OF ERASMUS REALIZED MOBILITIES PER ACADEMIC YEAR

European Association

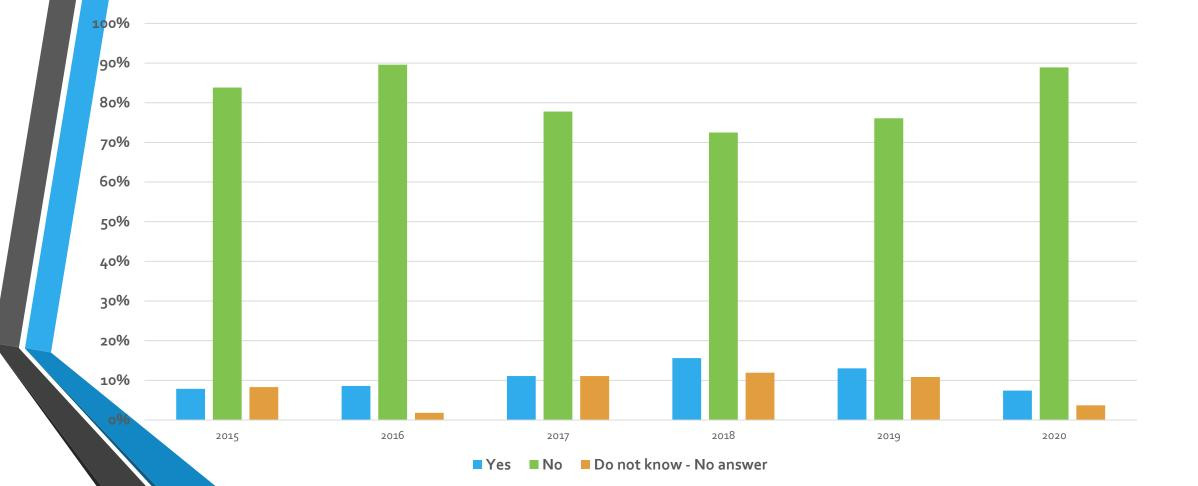
E

Erasmus Coordinators				
2015	Minimu	Minimum Maximum		Std. Deviation
Number of ERASMUS realized mobilities in the Academic Year 2014-2015, including the summer of 2015: [SMS (studies):]	11	1036	200.17	212.883
Number of ERASMUS realized mobilities in the Academic Year 2014-2015, including the summer of 2015: [SMP (traineeships)	:] 12	274	63.35	48.04
2016		m Maximum	Mean	Std. Deviation
Number of ERASMUS realized mobilities in the Academic Year 2015-2016, including the summer of 2016: [SMS (studies):]	0	2074	191.34	341.08
Number of ERASMUS realized mobilities in the Academic Year 2015-2016, including the summer of 2016: [SMP (traineeships)	:] 0	999	60.02	110.27
2017	Minimu	m Maximum	Mean	Std. Deviation
Number of ERASMUS realized mobilities in the Academic Year 2016-2017, including the summer of 2017: [SMS (studies):]	0	842	164.39	195.47
Number of ERASMUS realized mobilities in the Academic Year 2016-2017, including the summer of 2017: [SMP (traineeships)	:] 0	322	62.01	74.01
2018		m Maximum	Mean	Std. Deviation
Number of ERASMUS realized mobilities in the Academic Year 2017-2018, including the summer of 2018: [SMS (studies):]	0	1140	167.39	242.51
Number of ERASMUS realized mobilities in the Academic Year 2017-2018, including the summer of 2018: [SMP (traineeships)	:] 0	264	56.73	63.01
2019	Minimu	m Maximum	Mean	Std. Deviation
Number of ERASMUS realized mobilities in the Academic Year 2018-2019, including the summer of 2019: [SMS (studies):]	0	1295	144.14	225
Number of ERASMUS realized mobilities in the Academic Year 2018-2019, including the summer of 2019: [SMP (traineeships)	:] 0	286	53.51	69.09
2020	N 41-10-1-10-1			Ctd Doviation
		m Maximum	Mean	Std. Deviation
Number of ERASMUS realized mobilities in the Academic Year 2019-2020, including the summer of 2020: [SMS (studies):]	0	1500	217.7	261.91
Number of ERASMUS realized mobilities in the Academic Year 2019-2020, including the summer of 2020: [SMP (traineeships)	:] 0	379	52.1	72.02



European Association E A of E C Erasmus Coordinators

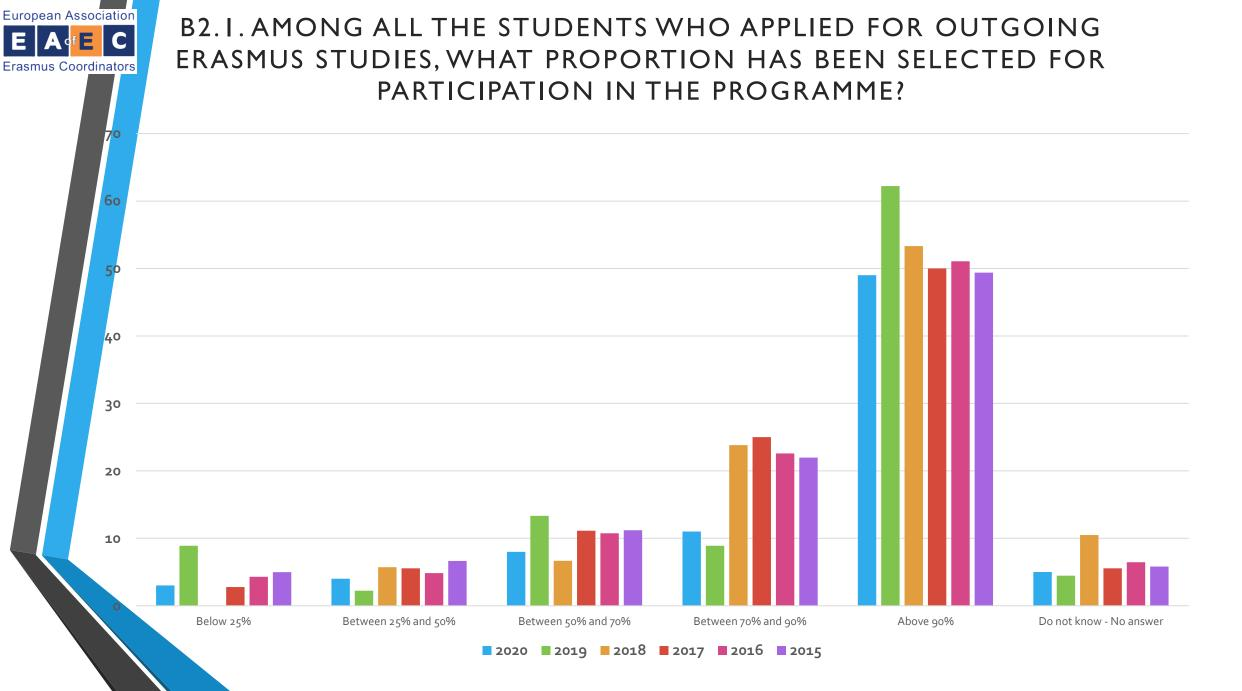
BI.2. HAS YOUR INSTITUTION RECEIVED MORE DEMANDS FROM PARTICIPANTS WITH SPECIAL NEEDS (SMS AND SMP) UNDER THE LATEST CALL COMPARED THE PREVIOUS CALLS?

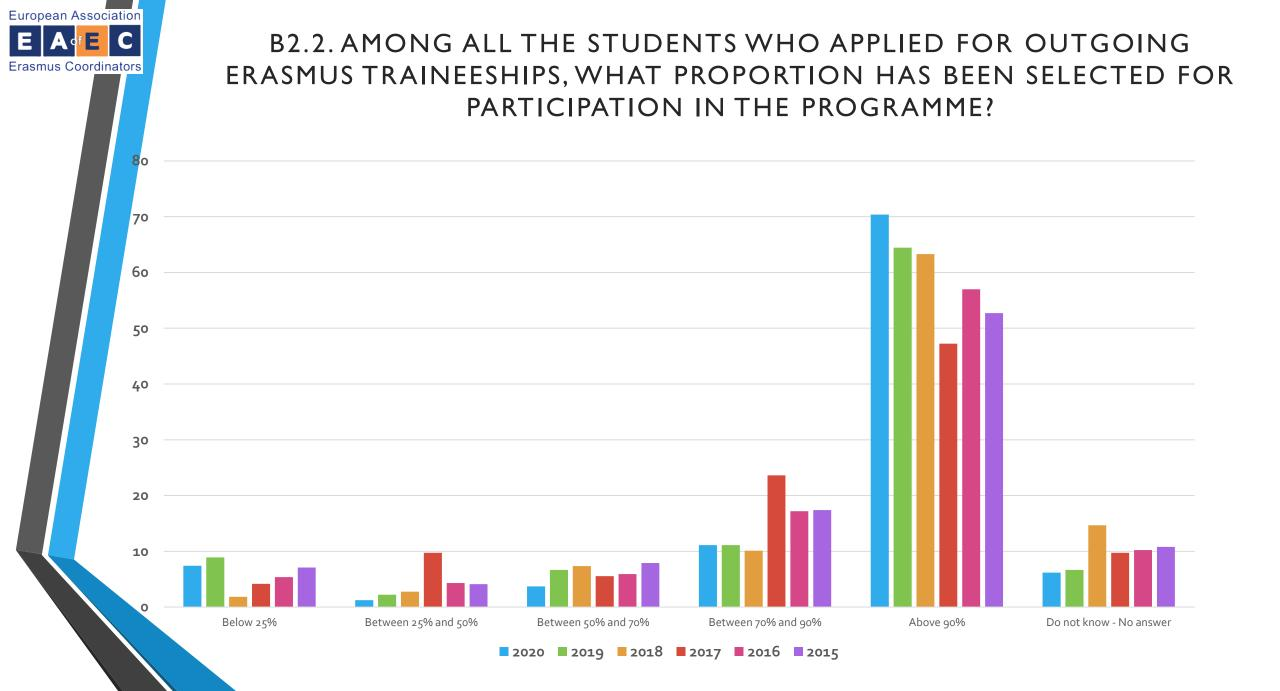


B2. PARTICIPATION AND FUNDING

European Association

Erasmus Coordinators

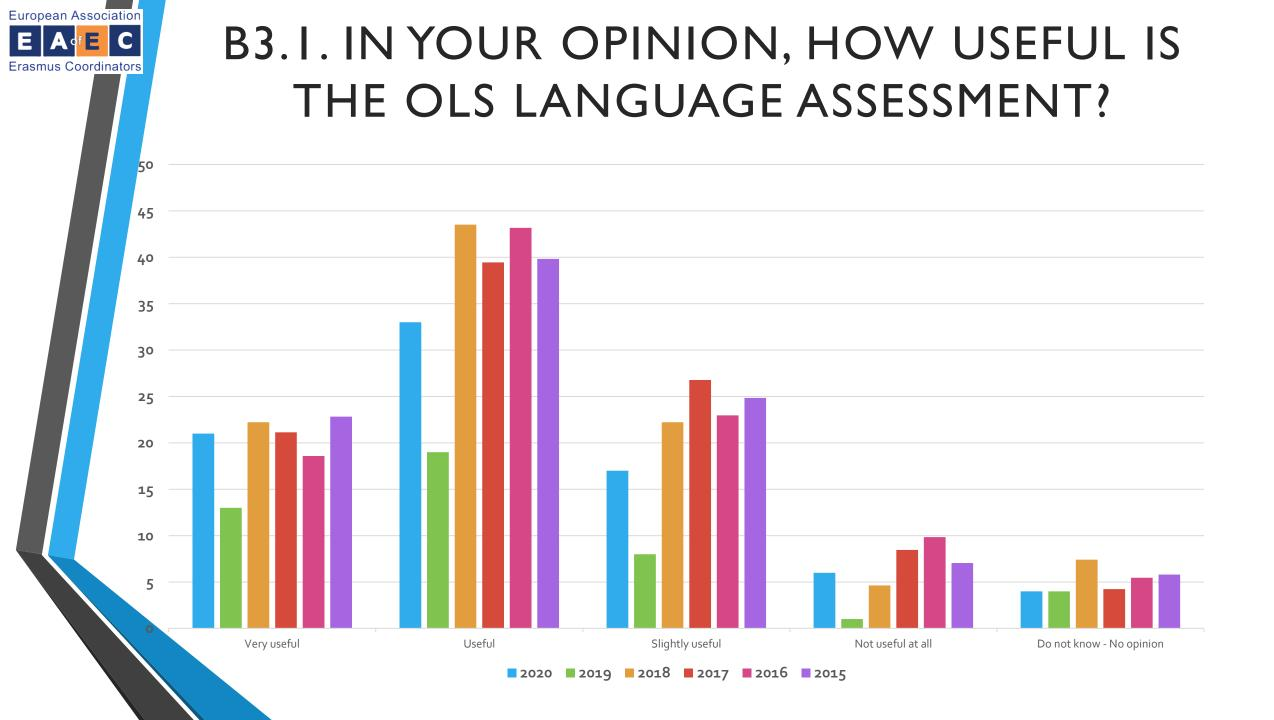




B3. OLS (ONLINE LINGUISTIC SUPPORT)

European Association

Erasmus Coordinators



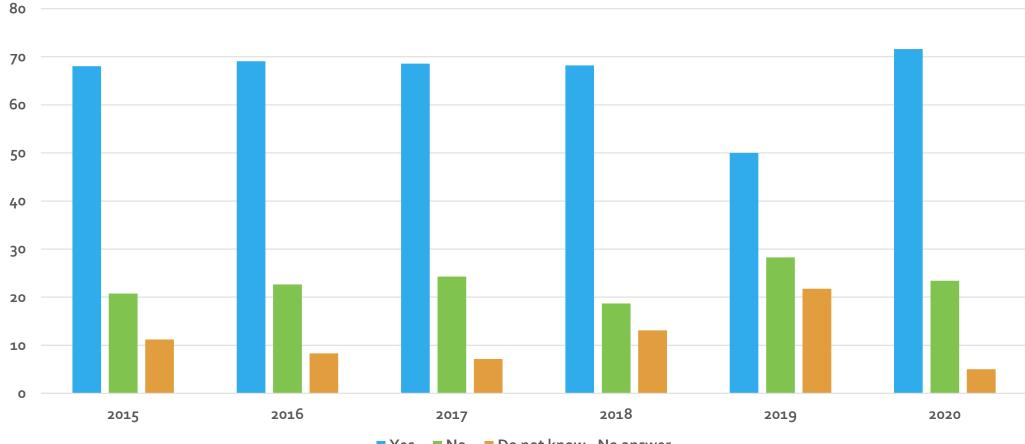


Erasmus Coordinators



Erasmus Coordinators

С



Yes No Do not know - No answer



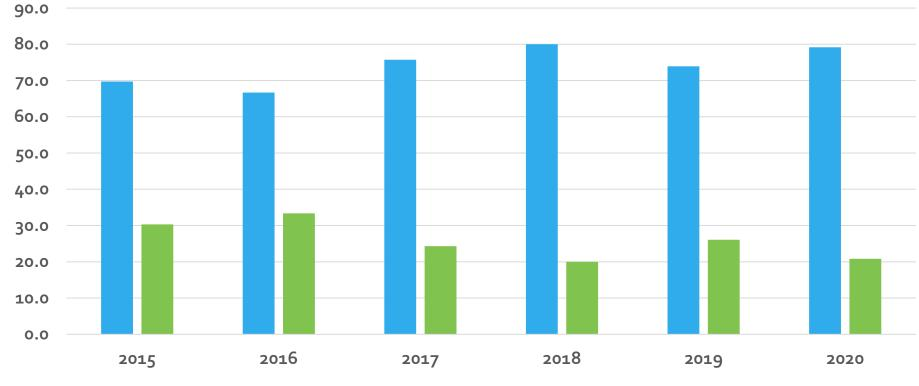
Erasmus Coordinators

Ε

F



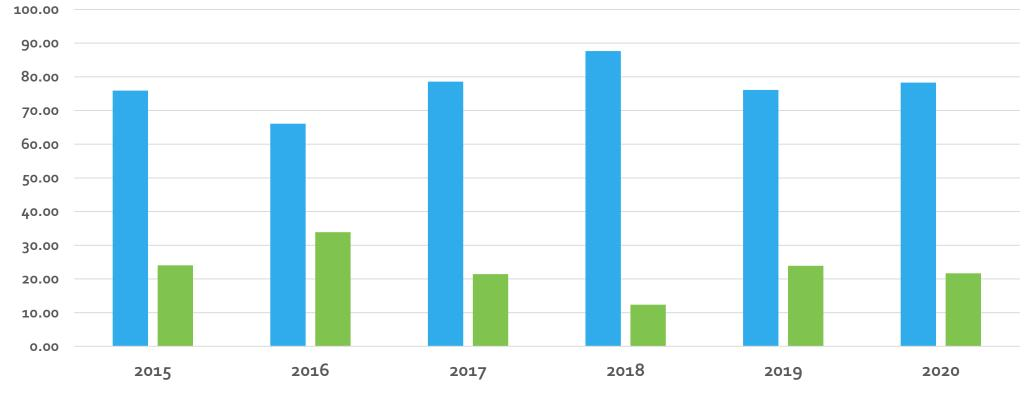
B7.1. DOES YOUR INSTITUTION USE ECTS GRADE DISTRIBUTION TABLES?



■ Yes ■ No

B7.2. DOES YOUR INSTITUTION CONVERT THE GRADES OBTAINED ABROAD BY MOBILE STUDENTS TO HOME GRADE DISTRIBUTION TABLE RESULTS?

European Association



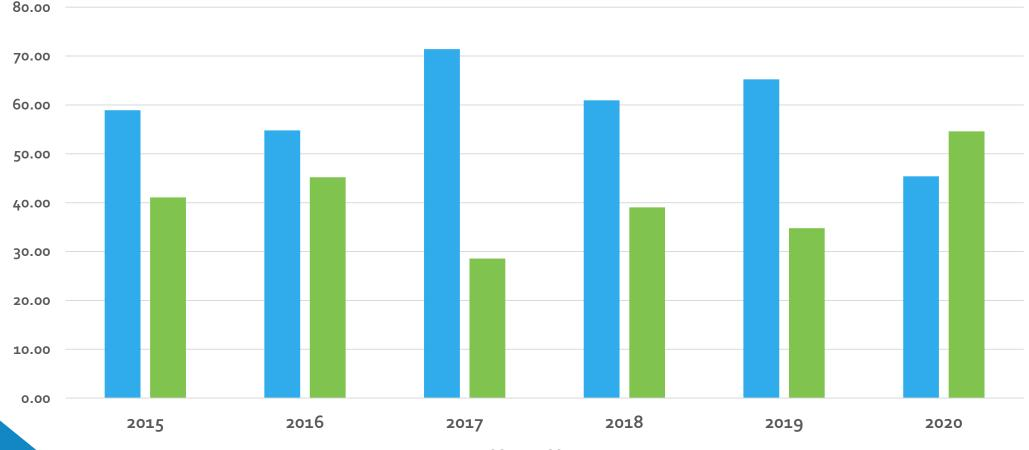
Yes No

B7.3. IS THERE ROOM FOR PERSONAL INTERPRETATION AND/OR ADJUSTMENT OF GRADES IN THE PROCESS OF GRADE CONVERSION?

European Association

Erasmus Coordinators

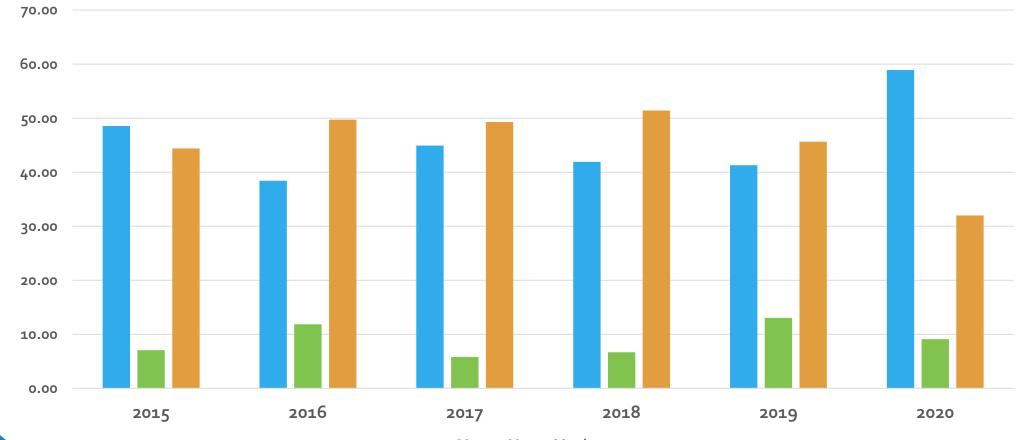
С



Yes No



B7.4. DOES YOUR INSTITUTION INTEND TO PRODUCE ECTS GRADE DISTRIBUTION TABLES IN THE NEAR FUTURE AS ADVOCATED BY THE LATEST ECTS USERS' GUIDE?



■ Yes ■ No ■ Maybe

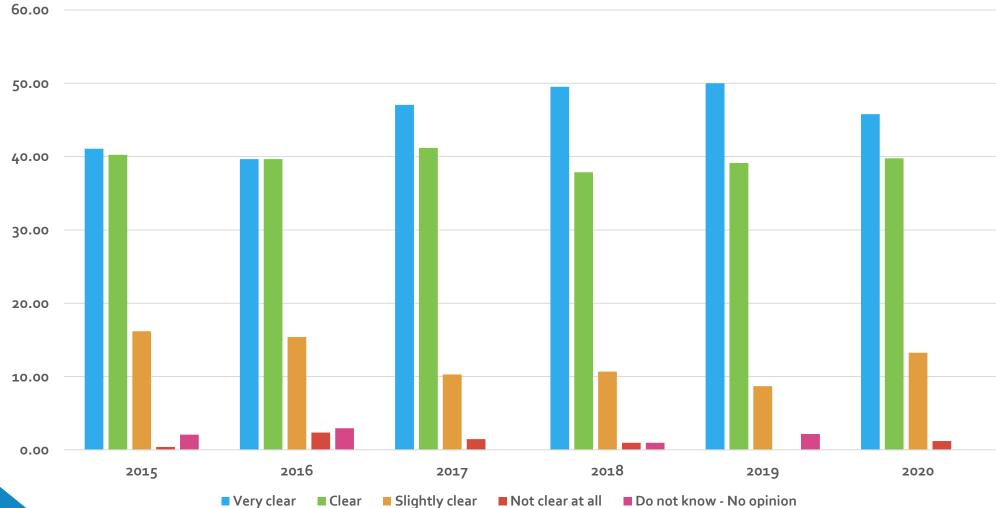


European Association A of E

Erasmus Coordinators

Ε

С E **B9.3. DO YOU GET CLEAR RESPONSES FROM** Erasmus Coordinators YOUR NATIONAL AGENCY?



European Association

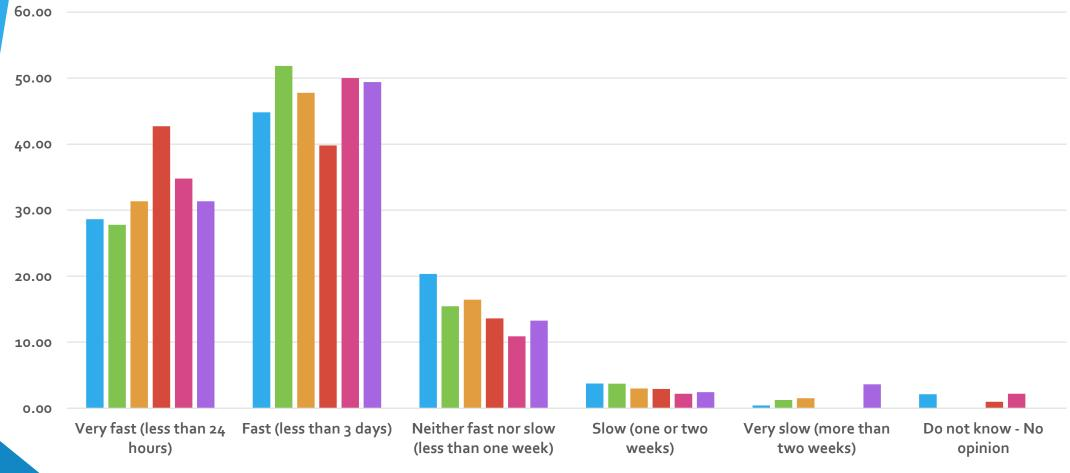
B9.4. DO YOU GET FAST RESPONSES FROM YOUR NATIONAL AGENCY?

European Association

Erasmus Coordinators

F

С



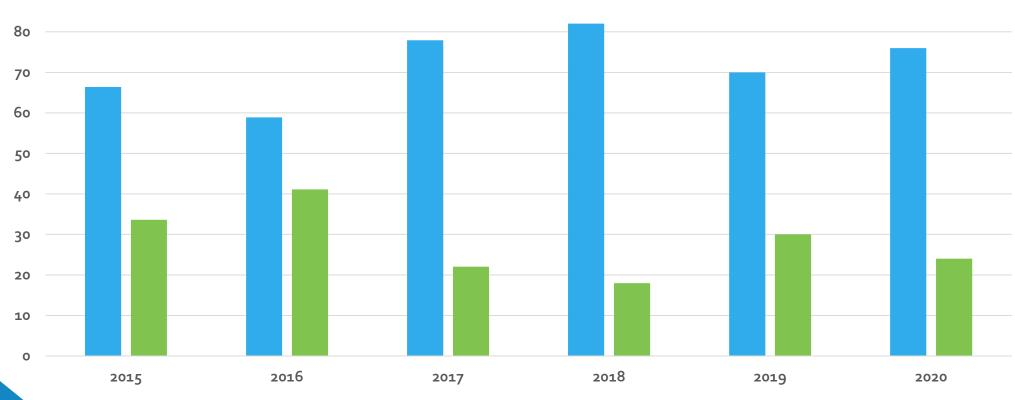
■ 2015 ■ 2016 ■ 2017 ■ 2018 ■ 2019 ■ 2020





90

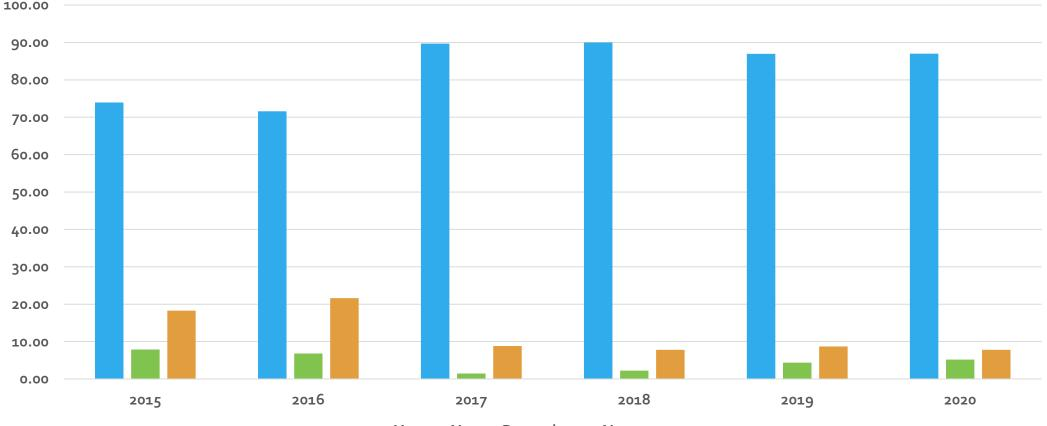
CI.3. DID YOU APPLY UNDER THE LAST CALL FOR INTERNATIONAL CREDIT MOBILITY?



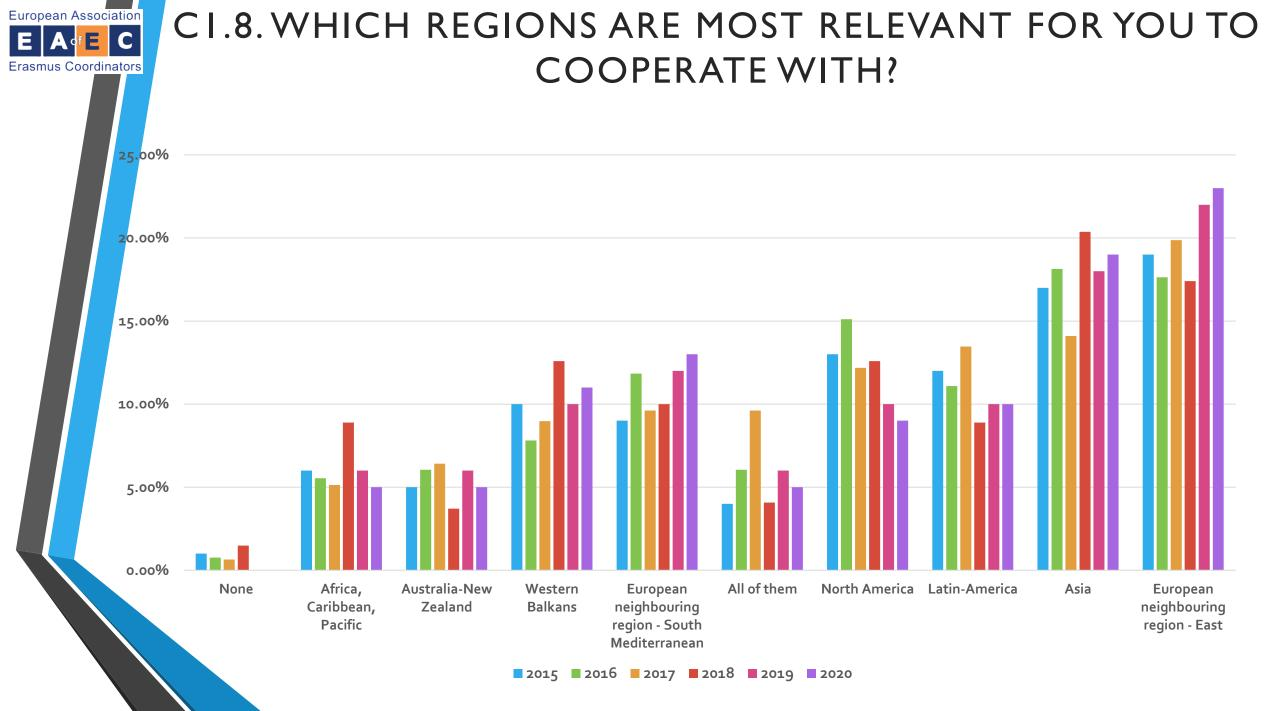
■ Yes ■ No



CI.6. IS INTERNATIONAL CREDIT MOBILITY RELEVANT FOR YOUR INTERNATIONALIZATION STRATEGY (IF APPLICABLE)?



■ Yes ■ No ■ Do not know - No answer





Join us at ERACON 2022 ERASMUS Congress and Exhibition www.eracon.info







Erasmus Coordinators

Ε

fΕ